ALITIS ASSET MANAGEMENT

Alitis Private REIT

Asset Manager

Alitis Investment Counsel Inc.

Performance - Annualized

Overview

A diversified portfolio of alternative investments with a focus on private real estate and a mix of income-producing and development projects

Fund	Assets	\$ 116,970,412

Inception Dates

Fund	Mar. 10, 2016
Class	Oct. 30, 2020

```
Unit Price
                      $ 14.1092
```

ALI504 - Class A Fund Code

Other Fund Codes

```
ALI500
                Class D
                Class E
ALI501
                Class F
ALI503
```

Fees

Management Fee	2.60%
Administrative Costs	0.51%

Distribution Details

Yield (12 month trailing) 0.00% Return

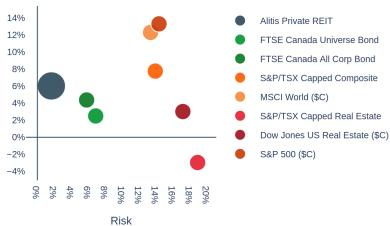
Historical Taxable Distributions

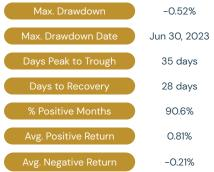
	Income ¹	Cap. Gains
2022		
2023		
2024		

1 Month	3 1	Month	6 Mon	th	1 Year	2 Year	3 Yea	ar	4 Year	5 Year	10 Y	ear	Since Inception
0.88%	1	.67%	3.25%	6	7.01%	7.82%	6.02	%	8.02%				8.91%
Standard	Deviat	ion - Anı	nualized	1									
1 Year		2 Year	3	Year		4 Year	5	Year		10 Year		Since I	nception
1.01%		1.65%	1	.65%		1.83%						1.9	91%
Monthly 8	a Calen	ıdar Year	· Returr	ns (%)									
	Jan	Feb	Mar	Apr	Мау	Jun	Jul	Aug	Sep	Oct	Nov	Dec	Year
2025	0.35	0.44	0.88										1.67%
2024	0.41	0.39	1.05	0.22	0.72	0.44	0.34	1.19	0.69	0.66	0.68	0.20	7.22%
2023	-0.01	-0.30	-0.19	0.29	0.76	-0.52	0.53	1.57	0.62	0.29	1.37	1.60	6.14%
2022	1.02	1.75	1.37	0.79	0.78	O.18	0.42	0.24	-0.01	0.22	0.03	0.32	7.33%
2021	1.19	1.28	1.16	1.71	1.27	0.70	1.11	0.57	0.69	1.06	0.90	1.27	13.71%
2020											1.85	1.41	N / A
Growth of	\$100,0	000 (Sin	ce Incep	otion)					Risk St	atistics			
\$160,000						\$ 145,843				Max. Drawd	own		-0.52%



Risk / Return Chart - Trailing 3 Years





Correlation

	Index ²	1 yr	3 yr 5 yr
•	Cdn Stocks	0.19	0.12
•	US Stocks	-0.05	0.01
•	Real Estate	0.30	0.22
•	Cdn Bonds	0.13	0.18

March 31, 2025

Fund Analysis

Apartment/Unit Count	51,658			
Number of Projects/Building	s 314			
Investing in the Fund				
Investing in the Fun	d			

0		
Frequency		Monthly
Min. Initial Ir	ivestment	\$ 5,000
Status		pt Market, Is Offering
Available	BC, AB, SK, M NB, PEI, Y	1B, ON, NS, T, NWT, NU

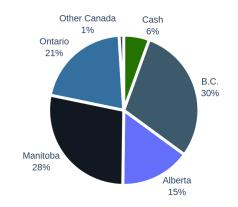
Redemptions

Min. Hold Period	None
Frequency	Monthly
Early Red. Charge	Yes
Held for less than 1 year befor redemption notice given OR I than 6 months' notice provide	ess

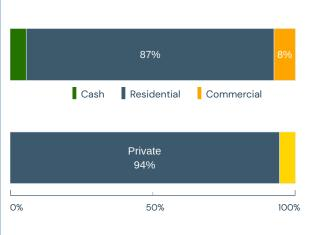
Partnerships

Fund Administra	tor SGGG Fund
	Services
Primary Custodi	an Aviso Financial
Trustee E	NY Trust Company
	of Canada
Auditor	KPMG
Legal Counsel	MLT Aikins

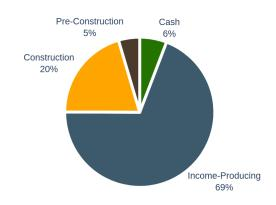
Regional Breakdown



Property Type



Categories of Real Estate



Top 10 Holdings

Name	Percent
Treanor Terrace (Ironclad Treanor LP)	11.4%
The Onyx (Ironclad Pembina LP)	10.0%
The Cobalt (EDGAR Mercury Annex LP)	9.6%
The Bravado (Ironclad Bridgewater LP)	8.7%
Starlight Cdn Residential Growth II	7.1%
Allure (Ironclad Allure LP)	6.8%
Starlight Cdn Residential Growth I	5.7%
Hatley Apartments (Belmont Landing LP)	3.9%
Mercury Block (EDGAR Mercury Block LP)	3.3%
Cash (Canadian Dollars)	3.1%
Total of Top 10 Holdings	69.7%

Disclaimers and Disclosures - Alitis Investment Counsel Inc. ("Alitis")

¹ Income may be comprised of amounts of Other Income, Foreign Income and Eligible Dividend Income. Future distributions may be materially different from historical distributions.

² Indexes referred to in order of Cdn Stocks, US Stocks, Real Estate and Cdn Bonds are: S&P/TSX Capped Composite TR Index, S&P 500 TR Index (\$C), S&P/TSX Capped Real Estate TR Index, and FTSE Canada Universe Bond Index.

Alitis Asset Management is a division of Alitis Investment Counsel Inc. This report is provided for informational purposes only and does not constitute an offer or solicitation to buy or sell any securities discussed herein to anyone in any jurisdiction where such offer or solicitation would be prohibited. The information contained in this report has been drawn from sources believed to be reliable but is not guaranteed to be accurate or complete. Alitis assumes no duty to update any information or opinion contained in this report. Unless otherwise noted, the indicated rates of return are the historical annual compounded returns for the period indicated, including changes in security value and the reinvestment of all distributions and do not take into account income taxes payable by any securityholder that would have reduced returns. The investments are not guaranteed; their values change frequently and past performance may not be repeated. Unless otherwise noted, risk refers to the annualized standard deviation of returns for the period indicated. All fund analytics, such as aggregated breakdowns and asset allocation, represent the approximate exposure to the underlying investments relevant to the analytic as of the date of this report.



Chris Kyer, CIM Senior Manager, Distribution ckyer@alitis.ca 1.416.938.4490

CIM®	Victoria Office	Campbell R	iver Office		
er,	1480 Fort Street Victoria, BC V8S 1Z5	101 - 909 Island Hwy 6 Campbell River, BC V9W 2C			
	1.800.667.2554	www.alitis.ca	info@alitis.ca		

© 2025 Alitis Investment Counsel Inc. All rights reserved. Unauthorized use, distribution, duplication or disclosure, in whole or in part, or in any form or manner, without the prior written permission of Alitis is prohibited by law.